ESP8266 Overview Why NodeMCU Installing NodeMCU Writing/Loading Code Limitations

Hardware Hacking Village Intro to NodeMCU on the ESP8266

Morgan

Ruxcon 2016


ESP8266 Overview Why NodeMCU Installing NodeMCU Writing/Loading Code Limitations

Overview



ESP8266 Overview

- ESP-01 was the first widely available module, sold as a low cost WiFi->UART adapter
- Actually it's a feature-rich 80MHz (or 160MHz) Xtensa MCU with;
 - I2S/SPI & I²C
 - ADC
 - WiFi (Station/AP/Station+AP)
 - GPIO
 - UART
 - TCP/IP Stack
 - PWM



ESP8266 Modules



ESP-01

- First available model, probably still the most common, very limited IO, needs external wiring to enable deep sleep modes
- ESP-12/12E/12F
 - Castellated module, 2.0mm pitch (which makes it somewhat painful), exposes most IO
- These are just the Ai-Thinker modules, there are various other boards around, including a specific NodeMCU produced dev board

Why NodeMCU?

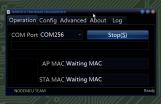
- Because I'm lazy
- Cross-compiling stuff is a pain in the arse
- It was quick
- Not a fan of "Arduino-ise everything"
- Worked for my applications
- Mostly because I'm lazy

Getting NodeMCU

- The easy way;
 - https://www.ev-build.com/Most excellent "cloud-based"
 build service which allows you to easily build
 NodeMCU with arbitrary options
- The still relatively easy way;
 - Docker image containing a pre-configured toolchain ready to go
- The hard way;

Manually setup your own NodeMCU build environment

NodeMCU ESP8266 Flasher



- ESP8266Flasher
 - Written by the NodeMCU people
 - Code on github
 - Written in Delphi
 - Next version will be cross-platform
 - Mostly "just works"

ESP8266 Download Tool

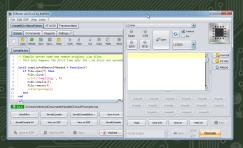


- ESP8266 Download Tool
 - Supplied by Espressif
 - Flexible configuration (perhaps too flexible)
 - Ugly implementation
 - Only reliable way to reprogram the init data block
 - Can also be used to generate new init data blocks

Linux

- esptool.py
 - Seems to be the only option for Linux presently
 - Works fine for NodeMCU firmware
 - Issues with flashing init data blocks

ESPlorer



- Pretty decent interface
- A little bit cluttered
- Works OK
- Supports firmwares other than ModeMCU
- Written in Java
- Windows and Linux

LuaLoader



- Basic interface
- O Doesn't appear to be actively developed any more
- Seems to have issues with later versions of the NodeMCU firmware

nodemcu-uploader

- Commandline tool
- Written in Python
- Linux and OS X Support (Unspecified "significant issues" with Windows)
- Available in the Debian package repository (and presumably other distros too)

Software Limitations

- Limited SSL/TLS support (Client ONLY)

 - TLS_RSA_WITH_AES256_CBC_SHA).
 - No cert verification
- Crypto module only supports AES-128 (CBC or ECB), MD5, SHA1, SHA256, SHA384, SHA512.
- Supports only one TCP and one UDP server
- No support for concurrent requests in HTTP module
- TX Power control API not exposed
- GPIO mapping is a bit weird (based on the NodeMCU dev board not the ESP pin numbers



Hardware Limitations

- Only 3.3V tolerant
- Excessively spikey power draw, which will kill small batteries in short order
- Some modules spam UART TX data out multiple GPIOs at boot
- Only one ADC channel, either external or battery voltage
- GPIO0 might as well be reserved for Flash mode selection
- ESP-01 has limited applicability outside of WiFi->UART applications due to limited IO



Links

- https://nodemcu.readthedocs.io Official NodeMCU documentation repository
- http://nodemcu.com/index_en.html Official NodeMCU website
- http://bbs.espressif.com Official Espressif ESP8266 discussion forum, SDK releases and other downloads are published here
- https://github.com/marcoskirsch/nodemcu-httpserver A really nice HTTP server for NodeMCU
- http://www.forward.com.au/pfod/secureChallengeResponse -Challenge-Response authentication protocol for simple devices